

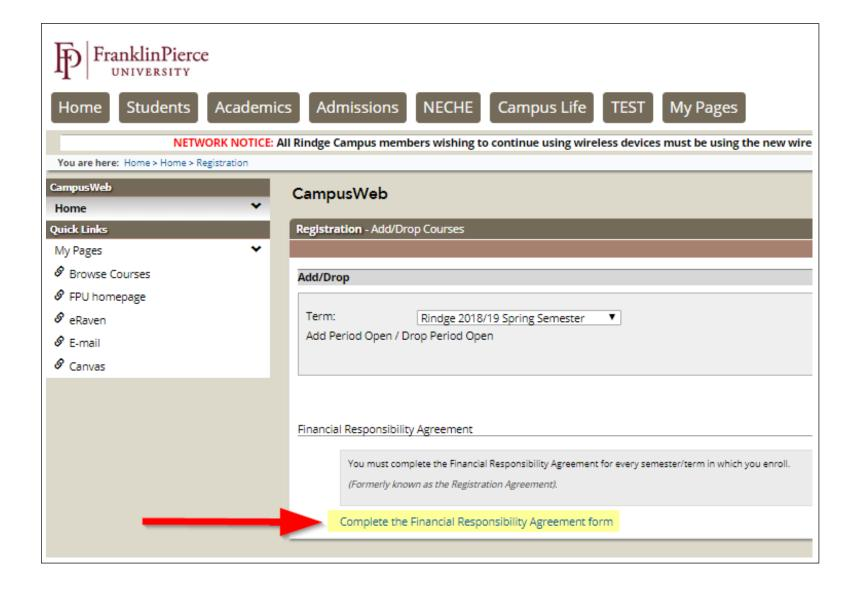
# Online Registration Online/Graduate Students

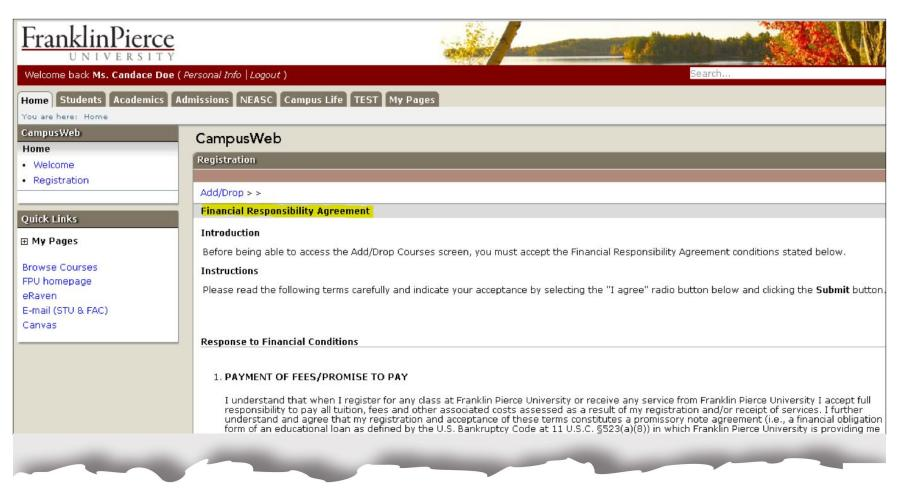
#### Contents

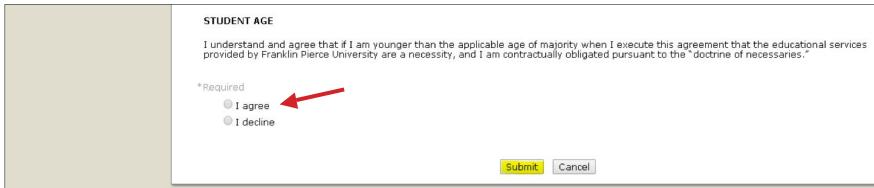
Financial Responsibility Agreement
Holds
Registering for Courses
Emailing Your Academic Advisor
Primary Advisor
Warning Email for Courses Not Approved
Dropping Courses
Full Courses & Wait-listing
Prerequisite Error
Credit Overloads
Course Repeat

#### Financial Responsibility Agreement

BEFORE you can register, you must read and accept the Financial Responsibility Agreement. You must do this for each term in which you plan to register for courses. You should do this as soon as possible after the advising period opens to ensure you have enough time to finish all steps (including clearing holds).

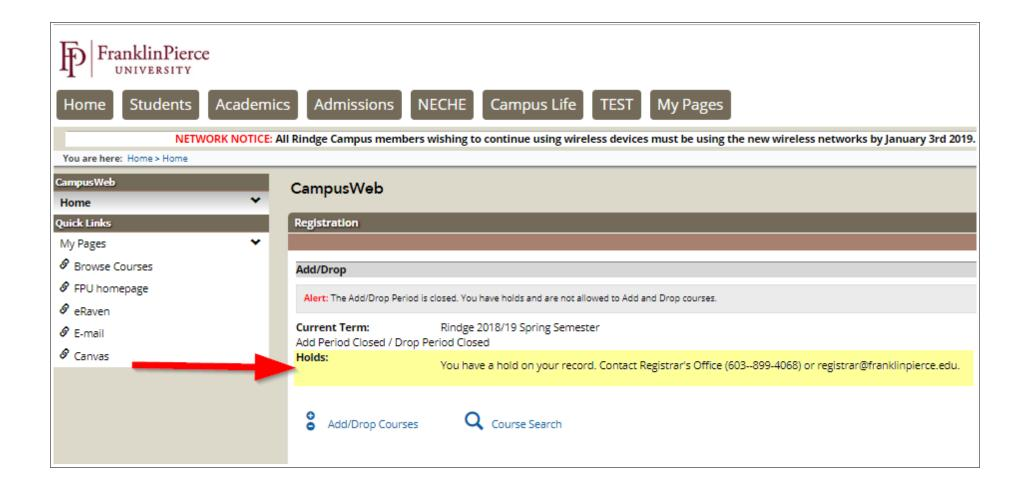






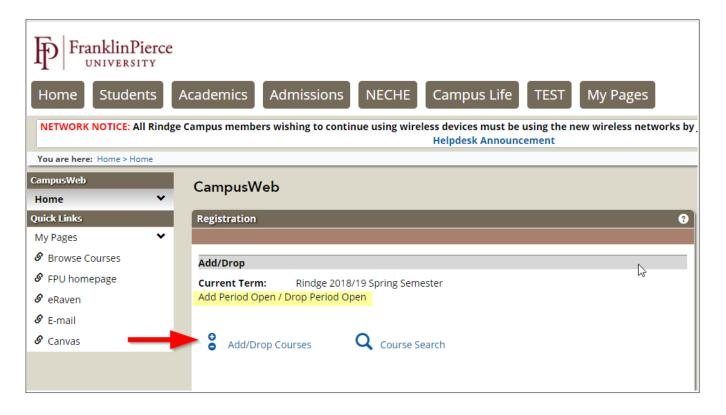
#### Holds

Before you can register for courses, you need to be clear of any registration holds. The most common holds are for financial/billing purposes, but you might also see athletics or missing transcript. After you sign the Financial Responsibility Agreement, the hold will display in the middle of the add/drop window.

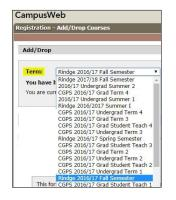


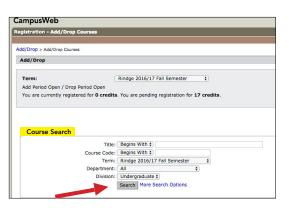
## Registering for Courses

After accepting the Financial Responsibility Agreement, you may begin to register for courses.

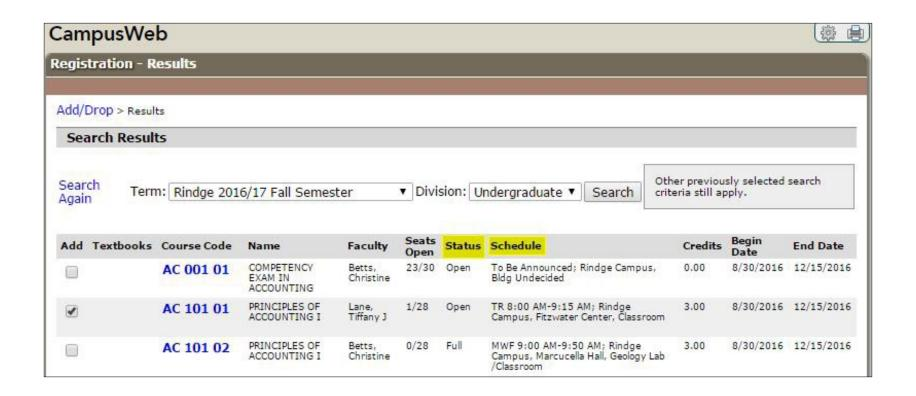


The term will default to a Rindge semester; to select a different term, select from the dropdown menu.





To register, check the box\* to the left of the course you want. See the **Status** column to ensure the course is open for enrollment; also, check the **Schedule** to avoid registering for classes at the <u>same day/time</u>. \*If you have no checkboxes, there is either a hold on your account or your assigned registration period is closed.



#### Add Courses

AC - AN | AN - BI | BI - BI | BI - BI | BI - BI | BI - CH | CH - CO | CO - ED | ED - EN | EN - ES | ES - FA | FA - FA | FA - FM | FM - GL | GL - GL | GL - GL | GL - GS | GS - IB | IB - MN | MN - MT | MT - MU | MU - M

As you register, your courses held for advisor approval. Pay VERY close attention to the **Messages** – you will be told a variety of things here. For example:

- Course Repeat you've taken this course before, do you really want to take it again?
- Prerequisite Error you are missing the prerequisite for this course; you may request a waiver
- Full Courses & Wait-listing this course is full, there is no seat available for you
- Credit Overloads without additional approval, you may not enroll in more than 7credits
- Your course doesn't count for your program(s) and may affect financial aid (see Student Financial Services with questions)



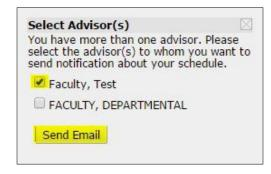
## Emailing Your Academic Advisor

Courses will remain in reserved status until your **advisor approves** (advisor has 7 calendar days). To notify your advisor, you must scroll to the bottom of the Registration Results screen and click on Email Your Advisor – **just once** – after you are finished adding all of your courses. If you have more than one advisor, select your **primary** major advisor.



#### **Primary Advisor**

Your Primary Advisor is your major advisor. If you have a second major, your Primary was selected upon declaration. If you are unsure, select the advisor with whom you planned out your schedule. If you click "send email" without checking any of the boxes, no email will be sent.



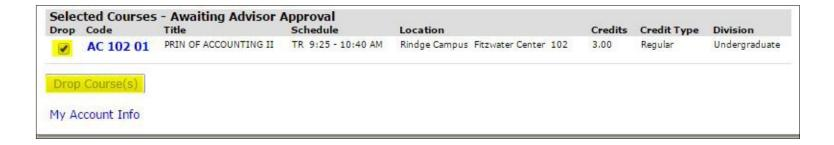
# Warning Email for Courses Not Approved

Your advisor has 7 calendar days <u>from the time you add your courses</u> to approve your reserved courses. If your advisor does not approve by day 5, **YOU** will get a reminder email. If you get this reminder, you should contact your advisor immediately. If your courses are not approved, they will be system-dropped and you may not be able to re-register for them.



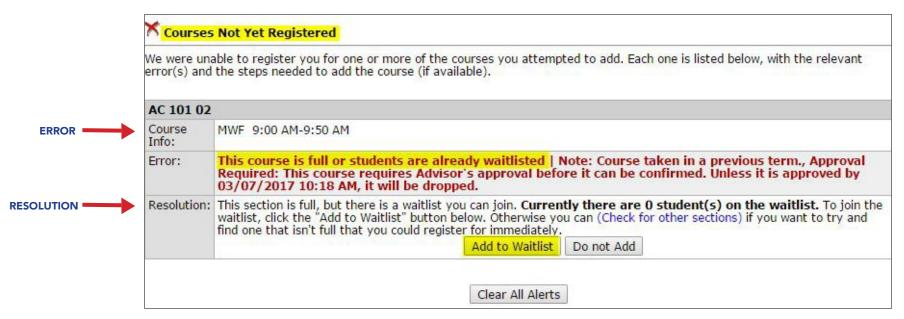
#### **Dropping Courses**

You may drop courses and re-arrange your schedule. If you choose to do this, please note that your advisor may have already approved the first set. Further, any new courses you add, you will need to make sure you inform your advisor as soon as possible. You may use the "email my advisor" block again, but should also communicate directly so that your advisor doesn't think it is a duplicate message.



#### Full Courses & Wait-listing

If you are looking to register for a course that is full, you have the option to place yourself on the wait-list. If a seat becomes open, the Registrar (registrar@ franklinpierce.edu) will email you to let you know that you have been moved into the course.



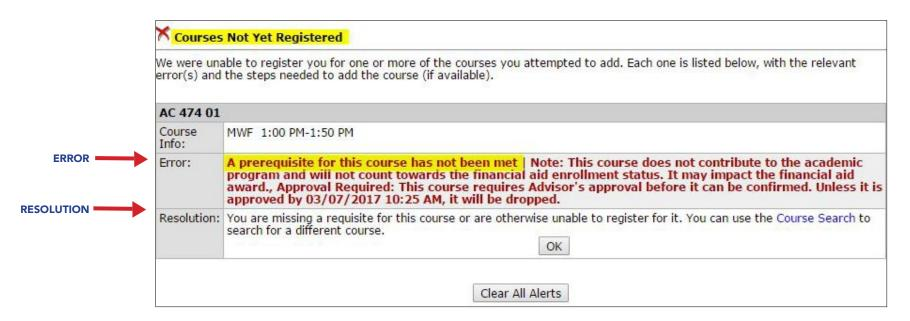
If you choose to be wait-listed\*, you will be added to the list in chronological order.

- If a seat becomes available for you, you will be registered and notified.
  - o Your wait-listed course does not officially count toward your total enrollment credits for the semester, however Student Financial Services will prepare your bill as if you were registered for the wait-listed course(s).
- If a seat doesn't become available for you, you will be notified.

#### Prerequisite Error

A prerequisite is a course that must be taken and successfully passed\* before registering for the next course. Example: GLE110 must be completed before registering for GLE120. If the course you are attempting to add displays a prerequisite error, you should check the course's prerequisite (click on the course code).

\*If you are currently enrolled in the prerequisite course, you will be able to register for the next course.



If you do not have the prerequisite(s) and you believe you still qualify for registration in the course, you must email your advisor and request a <u>Course Requisite</u> <u>Authorization</u>. If s/he approves, an authorization to bypass the prerequisite will allow you to then add the course to your schedule on CampusWeb. You will then need to seek out your <u>advisor</u> approval to complete the process.

#### Credit Overloads

If you are looking to register for 7 or more credits, you need to email your advisor for approval. Please include which course you would like added as an overload.



#### Course Repeat

You will be warned if you attempt to retake a course you've previously passed. Students may repeat only those courses taken at Franklin Pierce University from which they withdrew or have earned a grade of D, D- or F. Courses with an earned grade of D, D- or F may be repeated twice; withdrawn courses may be repeated without limit\*. However, since course repeats may impact financial aid eligibility, students are highly encouraged to contact Student Financial Services (SFS) prior to repeating a course (See Academic Catalog for full details on repeating a course).

\*All withdrawn courses count as attempted credits.

